Brother Punch Cards

Series 'J'

The Patterns are from the Brother KH860 Manual Patterns can be printed full size. Be sure to select full size when printing. Some of the patterns are in 2 pieces. Just cut out both and place on blank card.

LIST OF PATTERN VARIATION

Each punch card can be used for the pattern(s) marked O in the following column. Punch cards No. 16J through 20J are special cards for Lace pattern and Fine-lace pattern.

Pattern		Recommended Punch Card No.																		
	1J	2J	ЗJ	4J	5J	6J	7J	8J	91	10J	11J	12J	13J	14J	15J	16J	17J	18J	19J	20.
Tuck stitch pattern	•	•	•		•		•	•		•	•	ll	10	u	I	ll				
Two color Tuck stitch pattern	•	•	•		•		•				•	- SA	LY IS	314 R	-	NP N	1RA	×		
Skip stitch pattern	•	•	•		•		•	•		•	•		1.01	E.V.		DE R	SPE SA	•		
Two color Skip stitch pattern		•	•		•		•				•						These of	0.11		
Fair-isle pattern	•	•	•	•	•	•	•	•	•	•	•	•	•	•	•					
Weaving pattern	•	•	•		•		•	•		•	•		EL S		No.			No. 18	The second	
Plating Tuck stitch pattern	•	10.1	•			Sale of the		•										1	1	
Lace pattern	cinch Iostic	007							10							0	0	0	0	C
Fine-lace pattern		1							-					Tà		•	•	•	•	•

LESSON 2 5. BASIC OPERATION PRACTICE II (PATTERN KNITTING) **TUCK STITCH PATTERNS** Card No. 1J, Tension Dial 6 Card No. 2J, Tension Dial 6 Card No. 5J, Tension Dial 6 Card No. 3J, Tension Dial 6 Card No. 7J, Tension Dial 6 Card No. 8J, Tension Dial 6 Blad notant LT of Card No. 10J, Tension Dial 6 Card No. 11J, Tension Dial 6

- 33 -






- 35 -






- 37 -





- 39 -

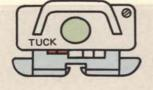
5-1. PUNCH CARDS



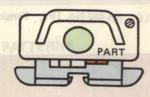
- ★ There are 20 different PUNCH CARDS included as accessories.
 - ★ By using one punch card, it is possible to knit various fancy stitch patterns.
 - (* Refer to the chart on page 41).

CARD No. 7J


TUCK STITCH PATTERN



SKIP STITCH PATTERN



FAIR-ISLE PATTERN



WEAVING PATTERN

